DATA SHEET. Model: TL-470P.

Self-contained emergency luminaire with maintained and non-maintained functioning mode of the Tabled Series.





Description

Self-contained emergency luminaire for surface mounting, recessed mounting through a spring kit or flush mounting through a flushing frame.

Illumination by means of an extra-flat LED tablet which is adjustable in 7 different angles. Breakthrough design with transparent, soft opal (-8%) or strong opal (-30%) diffuser.

Technical characteristics

78 x LED White 5,700 K Lamp in emergency 78 x LED White 5,700 K Lamp in maintained

Flux in emergency 470 lm 330 lm Flux in maintained Charge indicator LED 1 x LED green

Autonomy

Supply voltage 230 Vac - 50 Hz

 $0 \div 40^{\circ}C$ Operation temperature Mains power maintained 6.5 W Mains power emergency 2.0 W

Battery

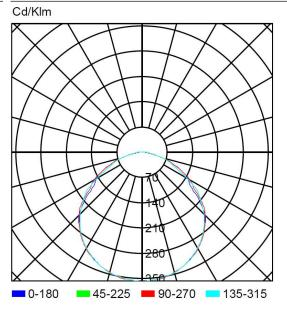
Ni-Cd (HT) 4.8 V – 1.5 Ah

Remote controllable Yes (TL-300) IP44 - IK04 Protection rating **Electrical insulation** Class II

Applicable legislation CE marking (93/68/CEE):

> 2014/35/EU 2014/30/EU 2011/65/EU

Photometric curve



DATA SHEET. Model: TL-470P _ Rev. 01 (March 2024)



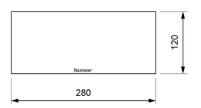


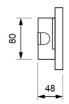


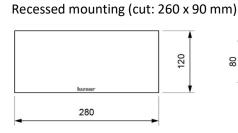


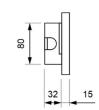
Dimensions

Surface mounting

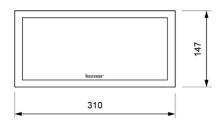


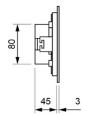






Flush mounting (cut: 292 x 130 mm)





Orientation capacity

Unique performance on the market due to the ability to direct the light beam at 7 angles (0° - 15° – 30° – 45° – 60° – 75° – 90°) as long as the emergency luminaire is not recessed or flushed.















DATA SHEET. Model: TL-470P _ Rev. 01 (March 2024)



